# **Soiled Dish Breakdown Carts**

# Stainless Steel







Model B588

# Save Labor and Reduce Breakage By Presorting Soiled Dinnerware Close To The Point Of Service.

- All-welded stainless steel U-frame construction is easy to clean and sanitize.
- Shelves are sturdy 14 gauge. Angled shelves are pitched at 20°.
- Slanted shelf drain system includes clear plastic drain tube.
- Flat shelves feature marine front edge, side and back rails to prevent drippage and accidents.
- Bottom perimeter bumper protects walls and doorways.
- Bottom shelf has slides to accommodate a 12" x 20" x 2" drain pan (not included).
- Built-in food scraper with plastic hanging waste bins available.
- Large 8" non-marking casters, 2 ea. fixed. 2 or 4 ea. swivel.







Plate Scraper

### **Specifications:**

Unit shall be welded stainless steel, with U-frame leg construction. Shelves shall be 14 gauge, and shall be continuously bead welded to 1/8" thick angled legs. Shelves shall be configured in a combination of flat and slanted postions to acommodate trays, pans, dishes (flat) and glass/cup racks (slanted). Flat shelves shall feature marine front edge to prevent drippage, and edges turned up 4" on back and sides. Slanted shelves shall be pitched at 20°, and shall have a drain hole with drain hose to divert drippage from glass/cup racks. Hose shall drain into a 12" x 20" pan (not included) mounted under the bottom shelf. A full-perimeter bumper shall be mounted to frame bottom. An optional (included on models B591, B592, and B593) rubber plate scraper shall be mounted to unit side, and shall be removable for cleaning. Unit shall have six each extra-load plate type casters, two fixed center and four swivel, two each with brake (Model B591 shall have two each swivel and two each fixed casters). Swivel casters shall have shielded ball bearing races and zerk filltings for lubrication of swivel bearings. Caster wheels shall be 8" (203 mm) diameter with 2" wide, non-marking tread. Unit shall be NSF listed.



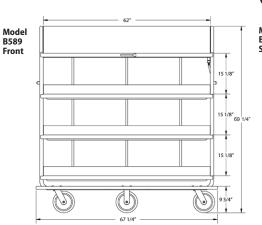
Lakeside Manufacturing, Inc.

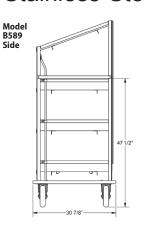
4900 West Electric Avenue • West Milwaukee, WI 53219 U.S.A. 800-558-8565 • 414-902-6400 • Fax 414-902-6446 • www.eLakeside.com

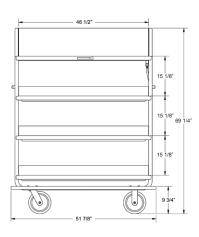
Model

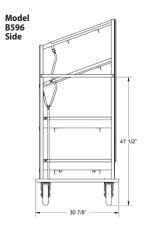
B591 Front

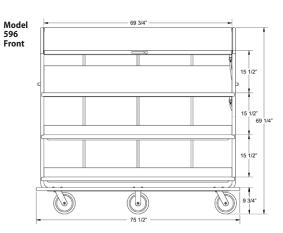
Front

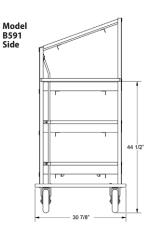












## **Dimensions**

Model	Shelves	w	Overall Size L	Н	Shelf Si W	ze (Flat) L	8" Casters	Shipping Wt.	Case Cube
B591	3 - Flat 1 - Angled	30 7/8" (783	51 7/8″ 1371	69 1/4" 1759)	28" (711	46" 1168)	2 - Swivel 2 - Fixed	245 lb. (111 kg.)	95 ft. <sup>3</sup> (2.7 m <sup>3</sup> )
B592	2 - Flat 2 - Angled	30 7/8" (783	51 7/8″ 1371	69 1/4" 1759)	28" (711	46" 1168)	2 - Swivel 2 - Fixed	242 lb. (110 kg.)	95 ft. <sup>3</sup> (2.7 m <sup>3</sup> )
B593	1- Flat 3 - Angled	30 7/8" (783	51 7/8″ 1371	69 1/4" 1759)	28" (711	46" 1168)	2 - Swivel 2 - Fixed	248 lb. (113 kg.)	95 ft. <sup>3</sup> (2.7 m <sup>3</sup> )
B587	1- Flat 3 - Angled	30 7/8" (783	67 3/4" 1721	69 1/4" 1759)	28" (711	62" 1575)	4 - Swivel 2 - Fixed	249 lb. (113 kg.)	99 ft. <sup>3</sup> (2.8 m <sup>3</sup> )
B588	2- Flat 2 - Angled	30 7/8" (783	67 3/4" 1721	69 1/4" 1759)	28" (711	62" 1575)	4 - Swivel 2 - Fixed	246 lb. (112 kg.)	99 ft. <sup>3</sup> (2.8 m <sup>3</sup> )
B589	3- Flat 1 - Angled	30 7/8" (783	67 3/4" 1721	69 1/4" 1759)	28" (711	62" 1575)	4 - Swivel 2 - Fixed	243 lb. (110 kg.)	99 ft. <sup>3</sup> (2.8 m <sup>3</sup> )
B596	2- Flat 2 - Angled	30 7/8" (783	75 1/2" 1918	69 1/4" 1759)	28" (711	70″ 1778)	4 - Swivel 2 - Fixed	313lb. (142 kg.)	135 ft. <sup>3</sup> (3.8 m <sup>3</sup> )
B597	1- Flat 3 - Angled	30 7/8" (783	75 1/2" 1918	69 1/4" 1759)	28" (711	70" 1778)	4 - Swivel 2 - Fixed	310 lb. (140 kg)	135 ft. <sup>3</sup> (3.8 m <sup>3</sup> )
B599	3 - Flat 1 - Angled	30 7/8" (783	75 1/2" 1918	69 1/4" 1759)	28" (711	70" 1778)	4 - Swivel 2 - Fixed	312 lb. (142 kg.)	135 ft. <sup>3</sup> (3.8 m <sup>3</sup> )

Measurements in ( ) denote metric millimeters, unless otherwise specified.

### **Options**

- Plate scraper (included on models B951, B592, B593)
- Swing-out waste bin (except models B951, B592, B593)
- Pneumatic wheels
- Extra hanging waste bin (models B951, B592, B593)
- Hanging waste bin(s) (1 included on models B951, B592, 593)



Lakeside Manufacturing, Inc.

4900 West Electric Avenue • West Milwaukee, WI 53219 U.S.A. 800-558-8565 • 414-902-6400 • Fax 414-902-6446 • www.eLakeside.com