

KML-700M_J 03/30/17 Item # 13400

W x D x H 30" x 27^{3/8}" x 26"

> KM Edge SERIES

KML-700MAJ ★

Air-Cooled Shown on optional bin B-500

> KML-700MWJ Water-Cooled

KML-700MRJ ★ Remote Air-Cooled













0



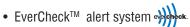


Features

- Individual crescent cube
- Stainless steel evaporator
- CycleSaver™ design CycleSave



- Up to 756 lbs. of ice production per 24 hours
- · Durable stainless steel exterior
- Protected by H-GUARD Plus
 Antimicrobial Agent



- Removable air filters (Air-cooled model only)
- R-404A Refrigerant

Available on Bins:

 B-250PF
 B-800PF/SF
 B-1150SS
 B-1650SS*

 B-500PF/SF
 B-900PF/SF
 B-1300SS
 DB-200H

 B-700PF/SF
 B-1150SS
 B-1500SS*
 DM-200B

Top kit may be required. See Bin Spec Sheets. *Two unit application only.

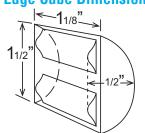
Warranty

3 Year Parts & Labor on entire machine. 5 Year Parts & Labor on Evaporator. 5 Year Parts on Compressor; air-cooled condenser coil.

Valid in United States, Canada, Puerto Rico and U.S. Territories. Contact factory for warranty in other countries.

		ICE PRODUCTION				WATER USAGE		ELECTRICAL						
Condenser	Model	Air / Wat Lbs. per 70°/ 50°F	24 hours	Per (Cycle Cubes	Potable Gal. per 100 lbs. 90°/ 70°F	Condenser Gal. per 100 lbs. 90°/ 70°F	kWh Used per 100 lbs. 90°/ 70°F	Max. Fuse Size or HACR Circuit Breaker	Amperage	Voltage	Heat Rejection BTU/hr.	Shipping Weight	ENERGY STAR®
Air-Cooled	KML-700MAJ	658	572	10.4	480	16.0	N/A	5.16	20A	14.2A	115V/60/1	11,300	220 lbs.	*
Water-Cooled	KML-700MWJ	756	730	10.7	480	16.0	111	3.61	20A	12.6A	115V/60/1	12,600	220 lbs.	
Remote Air-Cooled	KML-700MRJ	742	643	10.5	480	16.0	N/A	4.70	20A	16.0A	115V/60/1	11,200	220 lbs.	*

KM Edge Cube Dimensions*



* approximate size in inches, image not to scale

Operating Limits

• Ambient Temp Range 45 - 100°F

• Water Temp Range 45 - 90°F

• Water Pressure 10 - 113 PSIG

Service

- Allow 6" (15 cm) clearance at rear, sides, and top for proper air circulation and ease of maintenance/service.
- · Removable air filters (air-cooled model only).

Plumbing

- Icemaker Water Supply Line: Minimum 1/4" Nominal ID Copper Water Tubing or Equivalent
- Icemaker Drain Line: Minimum 3/4" Nominal ID Hard Pipe or Equivalent

Water-Cooled Model (Lines Must Be Independent of Icemaker)

- Condenser Water Supply Line: Minimum 1/4" Nominal ID Copper Water Tubing or Equivalent
- Condenser Drain/Return Line: Minimum 1/4" Nominal ID Hard Pipe (open drain system) or Copper Water Tubing (closed loop system) or Equivalent

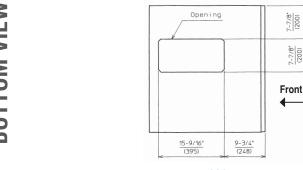
Hoshizaki reserves the right to change specifications without notice.

25-15/16* (659)

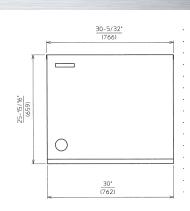
Elect. Supply 7/8* DIA Openi

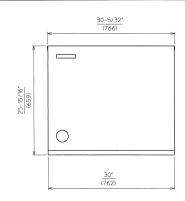
3-5/32* (80)

24-3/16* 23-13/16"

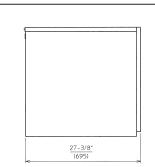


AIR-COOLED WATER-COOLED REMOTE AIR-COOLED

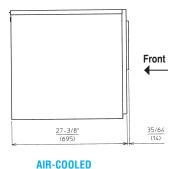




AIR-COOLED WATER-COOLED



REMOTE AIR-COOLED



22-13/32* (569)

(397)

23-11/16*

AIR-COOLED

7 3/16

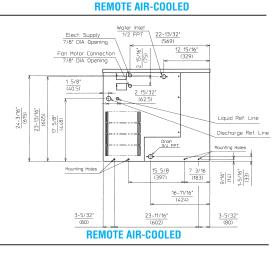
16-11/16" (424)

(14)

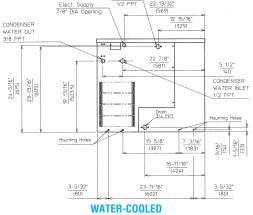
3-5/32*

(762)









URC-9F Remote Condenser (Sold Separately) (W x D x H) 35 11/16 x 14 1/16 x 36 1/2 For Use with KML-700MRJ

