STEAM

VULCAN

VECTS12 ELECTRIC TILTING BRAISING PAN



Model VECTS12







SPECIFICATIONS

Electric tilting braising pan, Vulcan-Hart Model No. VECTS12. Stainless steel front and sides. 10 gauge polished stainless steel pan body with coved interior corners. Formed pouring lip. The pan pivots on trunnions. Pan can be fully tilted. Solid sheathed tubular heating elements embedded in 1½" thick aluminum castings affixed to pan bottom for even heat distribution. Elements shut off when pan is tilted 5°. Faucet bracket. Controls include a snap acting thermostat adjustable from 160° to 450°F. Requires a 208 or 240 volt, 60 Hz, 1 or 3 phase power supply.

Exterior Dimensions:

29"w x 26"d x 20" overall height; with handle 331/4"h.

NSF listed. UL listed.

☐ **VECTS12** Electric Tilting Braising Pan

STANDARD FEATURES

- Stainless steel front and sides. 10 gauge polished stainless steel pan body with coved interior corners. Formed pouring lip.
- The pan pivots on trunnions. Pan can be fully tilted.
- Solid sheathed tubular heating elements imbedded in 1½" thick aluminum castings affixed to pan bottom for even heat distribution. Elements shut off when pan is tilted 5°.
- Faucet bracket.
- Controls include a snap acting thermostat adjustable from 160° to 450°F.
- Requires a 208 or 240 volt, 60 Hz, 1 or 3 phase power supply.
- One year limited parts and labor warranty.

OPTIONS

- ☐ Etched gallon markings.
- □ Correction facility package:
 - · Control cover (lock by others).
 - Security type tamper resistant fasteners with tack welds.
- ☐ 480 volt, 50 Hz, 3 phase, includes stepdown transformer
- $\hfill \square$ Second year extended limited parts and labor warranty.

ACCESSORIES (Packaged & Sold Separately)

- ☐ 12" swing faucet, single temperature.
- ☐ 12" swing faucet, dual temperature.
- ☐ 18" swing faucet, single temperature.
- ☐ 18" swing faucet, dual temperature.
- ☐ Steaming pan insert rack to hold 12" x 20" food pan.
- ☐ Lift off cover.
- ☐ VSKT stand see spec sheet F-32474.





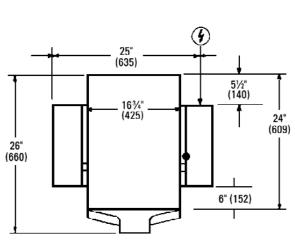
VECTS12 ELECTRIC TILTING BRAISING PAN

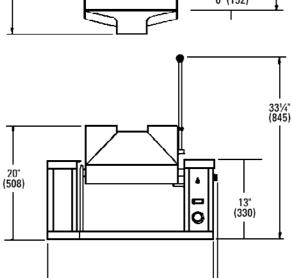
SERVICE CONNECTIONS:



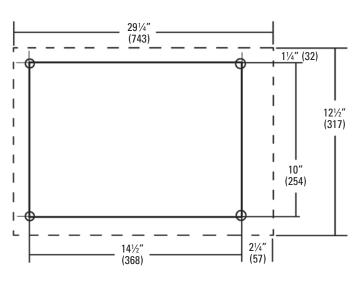
ELECTRICAL CONNECTION: Heating element power 13/8"

dia. (1" conduit). See capacity schedule.

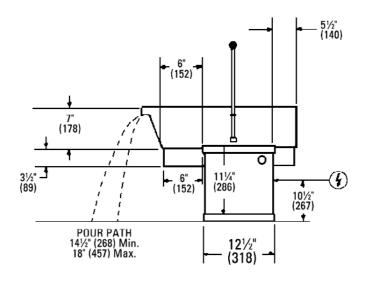




29" (740)



MOUNTING DETAIL



		208V		220V		240V		480V		BRIMFUL	4 OZ.
MODEL	PH	KW	AMP	KW	AMP	KW	AMP	KW	AMP	CAPACITY	SERVINGS
VECTS12	1	9.0	43.3	9.0	40.9	9.0	37.5	-	-	12 gallons 45 liters	384
	3	9.0	25.0	9.0	23.6	9.0	21.7	9.0	10.8		



a division of ITW Food Equipment Group LLC

P.O. Box 696 Louisville, KY 40201 Toll-free: 1-800-814-2028 Local: 502-778-2791 Quote & Order Fax: 1-800-444-0602



- 2" (51)